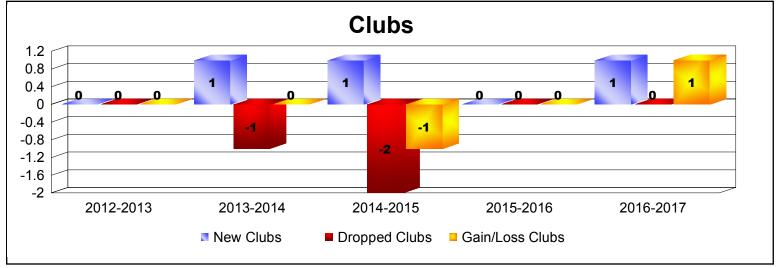
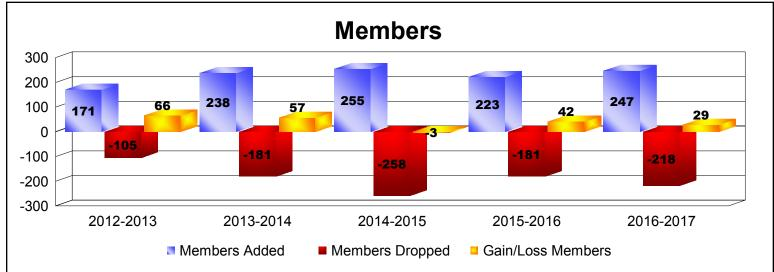
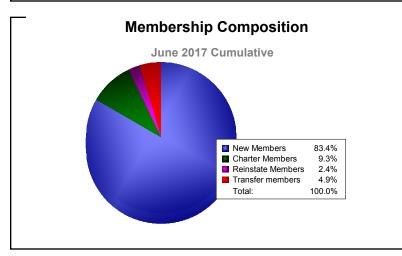
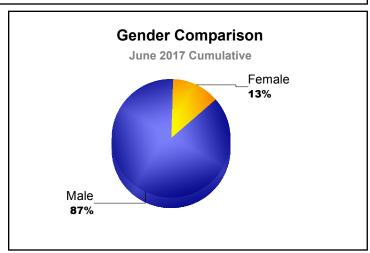
District 102 W
As of June 2017 Cumulative

Year	New Clubs	Dropped Clubs	Gain/ Loss Clubs	New Members	Charter Members	Reinstate Members	Transfer Members	Total Member Added	Total Members Dropped	Gain/ Loss Members
2012-2013	0	0	0	165	0	2	4	171	-105	66
2013-2014	1	-1	0	183	21	2	32	238	-181	57
2014-2015	1	-2	-1	190	32	24	9	255	-258	-3
2015-2016	0	0	0	186	11	14	12	223	-181	42
2016-2017	1	0	1	206	23	6	12	247	-218	29
Average	1	-1	0	186	17	10	14	227	-189	38









MBR0065 Page 1 of 1 7/21/2017 12:49:16PM